Stainless Steel Reduced Pressure Principle Assembly

Application

Designed for installation on potable water lines to protect against both backsiphonage and backpressure of contaminated water into the potable water supply. The Model 375ST provides protection where a potential health hazard exists. The valve's stainless steel construction is ideal in those systems that utilize liquids corrosive to copper alloys. Potential applications include: medical diagnostic equipment, food processing, distilleries, breweries, etc. Additionally, the 375ST is ideal for applications requiring valves that are lead-free*.

Standards Compliance

- ASSE® Listed 1013
- CSA B64.4
- Approved by the Foundation for Cross Connection Control and Hydraulic Research at the University of Southern California
- Meets the requirements of NSF/ANSI 61* *(0.25% MAX. WEIGHTED AVERAGE LEAD CONTENT)

Materials

Housing Reinforced Nylon, FDA approved Stainless Steel, 300 Series **Fasteners**

Elastomers Silicone (FDA Approved) Buna Nitrile (FDA Approved)

Internals Delrin, Nylon

Stainless Steel, 300 series Springs

Ball Valves Cast, Stainless Steel ASTM A351,

CF-8M


Struts Stainless Steel, 300 Series

Features

1/2", 3/4", 1" Sizes:

Maximum working water pressure 175 PSI Maximum working water temperature 180°F Hydrostatic test pressure 350 PSI

End connections Threaded FNPT ANSI B1.20.1



Options

(Suffixes can be combined)

- with full port QT ball valves (standard)

AG - with air gap

BOF - with Blow out/Flush fitting (1/2", 3/4" & 1")

Accessories

Air gap (Model AG)

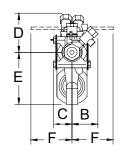
Repair kits

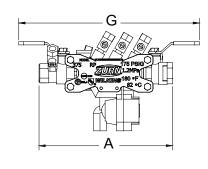
Thermal expansion tank (Mdl. XT)

Shock arrester (Model 1250XL) QT-SET Quick Test Fitting Set

Blow out / Flush fitting

1/2" & 3/4" (RK34-375BOF), 1" (RK1-375BOF)



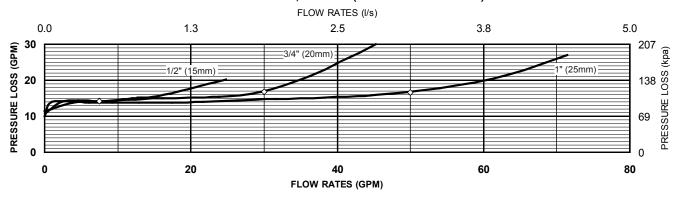


Dimensions & Weights (do not include pkg.)

MO	DEL	DIMENSIONS (approximate)												WEIGHT					
375ST SIZE		А		В		С		D		Е		F		G		LESS BALL VALVES		WITH BALL VALVES	
in.	mm	in.	mm	in.	mm	in.	mm	in.	mm	in.	mm	in.	mm	in.	mm	lbs.	kg	lbs.	kg
1/2	20	8 7/8	225	1 5/16	33	1 3/8	35	2 15/16	75	3 7/8	98	3	76	12 1/4	311	4.7	2.1	5.7	2.6
3/4	20	8 7/8	225	1 5/16	33	1 3/8	35	2 15/16	75	3 7/8	98	3	76	12 1/4	311	4.7	2.1	5.7	2.6
1	25	11 3/16	284	2 1/4	57	1 13/16	46	3 7/16	87	4	102	4	102	15 1/4	387	8.2	3.7	9.7	4.4

Product No. Model 375ST

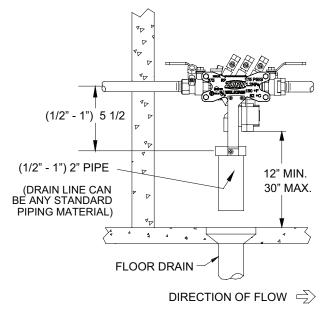
MODEL 375ST 1/2", 3/4" & 1" (STANDARD & METRIC)

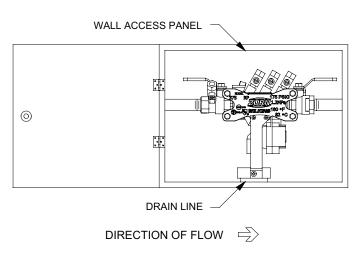


Typical Installation

Local codes shall govern installation requirements. To be installed in accordance with the manufacturers' instructions and the latest edition of the Uniform Plumbing Code. Unless otherwise specified, the assembly shall be mounted at a minimum of 12" (305mm) and a maximum of 30" (762mm) above adequate drains with sufficient side clearance for testing and maintenance. The installation shall be made so that no part of the unit can be submerged.

Capacity thru Schedule 40 Pipe									
Pipe size	5 ft/sec	7.5 ft/sec	10 ft/sec	15 ft/sec					
3/8"	3	4	6	9					
1/2"	5	7	9	14					
3/4"	8	12	17	25					
1"	13	20	27	40					
1 1/4"	23	35	47	70					
1 1/2"	32	48	63	95					
2"	52	78	105	167					





INDOOR INSTALLATION

OUTDOOR INSTALLATION

Specifications

The Reduced Pressure Principle Backflow Preventer shall be Stainless Steel, certified to NSF/ANSI 61, ASSE® Listed 1013, rated to 180°F and supplied with full port ball valves. The main body shall be Nylon and the seat disc elastomers shall be silicone. If installed indoors, the installation shall be supplied with an air gap adapter. The Reduced Pressure Principle Backflow Preventer shall be a ZURN WILKINS Model 375ST.