SPAC-SERIES

Assembled Sump Pump Package



1/3 or 1/2 hp Pump

Assembled sump pump system.

Molded pump platform helps
to secure pump and reduce
potential jamming from debris.

Features

- 1/3 or 1/2 hp sump pump
- 18" x 22" Polyethylene injection molded sump pit and cover with gasket and hardware
- Pre-assembled with 1-1/2" Schedule 40 PVC discharge pipe
- Molded pump support platform raises pump off bottom of pit and helps secure pump during shipping
- Two 4" inlet hubs with rubber grommet seals provided
- Gasket sealed cover radon ready
- Alarm and Wi-Fi enabled models available

Battery back-up pump ready! Platform designed to properly locate a Liberty 441 or 442 back-up pump.

Models

SPAC-237 1/3 hp (Model 237 sump pump)
 SPAC-257 1/3 hp (Model 257 sump pump)
 SPAC-S37 1/3 hp (Model S37 sump pump)
 SPAC-S37-P 1/3 hp (Model S37-P piggyback series plug sump pump)
 SPAC-457 1/2 hp (Model 457 sump pump)





(Year Warranty

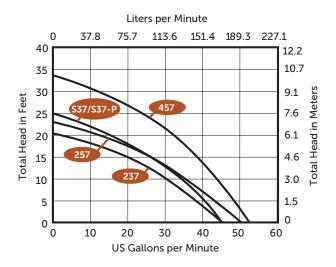




SPAC-Series

Performance Curves

60 Hz, 3450 RPM



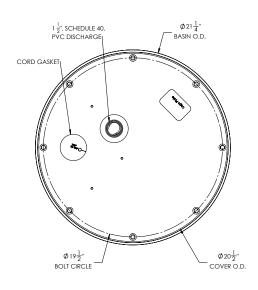
Alarmed Systems

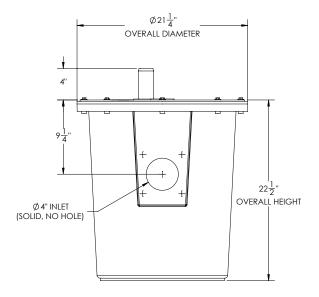
Now have the assurance of early warning in the event of a high-level condition with an alarm option! Select from a standard alarm or a wirelessenabled NightEye® alarm. Intelligent pump monitoring and alarm notifications sent to your smart device - anywhere in the world.





Dimensional Data





Models

MODEL	SUMP PUMP	HP	VOLTS	AMPS
SPAC-237	Model 237	1/3 hp	115V	5.2A
SPAC-257	Model 257	1/3 hp	115V	5.2A
SPAC-S37	Model S37	1/3 hp	115V	6.5A
SPAC-S37-P	Model S37-P	1/3 hp	115V	6.5A
SPAC-457	Model 457	1/2 hp	115V	7.3A

For 25' cords on 237, 257, or 457 models, add a "-2" suffix to model number. Example SPAC-237-2. For a standard alarm model, add a "-ALM-P1" suffix to model number. Example SPAC-457-ALM-P1. For a Wi-Fi enabled alarm model, add a "ALM-P1-EYE" suffix to model number. Example SPAC-S37-ALM-P1-EYE. See 230-Series, 250-Series, S30-Series or 450-Series literature for complete pump specifications.