

# Ledges®

Under-mount Bathroom Sink K-2838

#### **Features**

- Gently curved basin.
- Two side ledges.
- Overflow drain.
- No faucet holes; requires wall- or counter-mount faucet.

### Material

KOHLER® enameled cast iron.

#### Installation

Under-mount

## **Recommended Products/Accessories**

K-8998 P-Trap

### **Included Components**

Additional Components: 1193643 Basin clamps



ADA CSA B651

### Codes/Standards

ASME A112.19.1/CSA B45.2 ADA ICC/ANSI A117.1 CSA B651

# Lifetime Limited Warranty for KOHLER® Cast Iron Components

See website for detailed warranty information.

### **Available Colors/Finishes**

Color tiles intended for reference only.

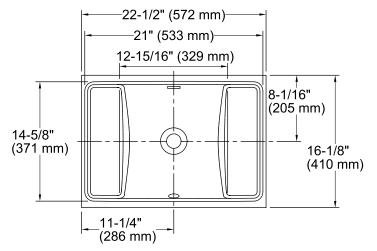
Color	Code	Description
	0	White
	FF	Sea Salt™
	96	Biscuit
	47	Almond
	FD	Cane Sugar™
	KC	Vapour™ Blue
	KG	Vapour™ Green
	FT	Basalt
	KA	Black 'n Tan

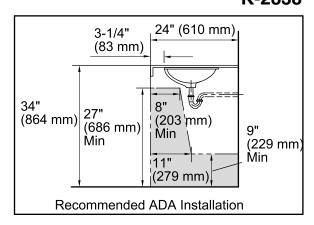




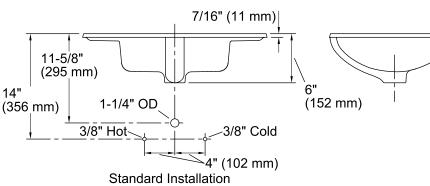
# **Ledges®**

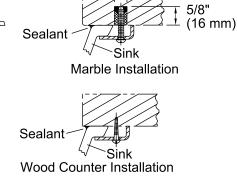
# Under-mount Bathroom Sink K-2838





Ø 3/8" (10 mm)





### **Technical Information**

All product dimensions are nominal.

Bowl configuration: Single

Installation: Under-mount

Bowl area (Only): Length: 12-15/16" (329 mm)

Width: 14-5/8" (371 mm)

Water depth: 3-1/4" (83 mm)

Drain hole: 1-11/16" (43 mm)

Template: 1070407-7, required, included

#### **Notes**

Install this product according to the installation instructions.

ADA, CSA B651 compliant when installed to the specific requirements of these regulations.

